



GRIP



- New internal communication system for official documents
- Will replace the paper documents
- All teams will receive a Mail from sro_sportinggt3@sro.griprm.com with the document.

Posting time will be when you clic on the link

























GRIP





Dear Team Manager, you received a document from the Stewards of the Meeting. Please click on the button "see document" to open and acknowledge it.

SEE DOCUMENT

If the link does not work, please copy this https://app.grupoerre.pt:2058/api/pdf/sign-doc-entrant-by-email? entrantid=65cae0de77566feb187163b4&documentId=6645df56b15eb12f00fd01c3 and past it on your web browser.

© 2024 SRO Motorsports Group. All Rights Reserved. - griprm.com



























All questions, clarifications, requests must be addressed to the sporting manager" after the team manager briefing. - didi.cazzago@ext.sro-motorsports.com

Answer will be per Mail to all teams

























RACE DIRECTOR RADIO







- TEST 10 to 15 minutes before each session
- First session of the day answer "ok" + car # on the team messaging
- For an individual test or an issue contact the Pit Lane manager Ghislain VERRIEST



















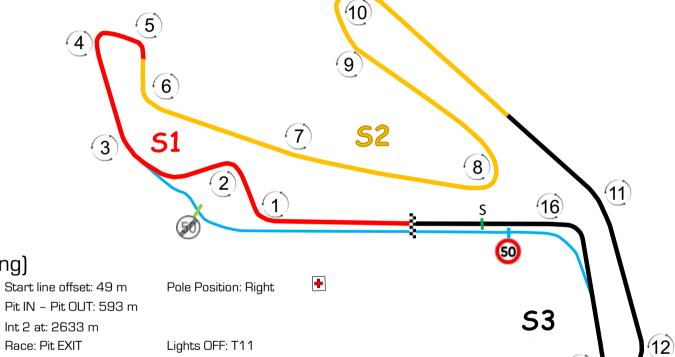






MISANO (ITALY)





Misano ITALY (long)

Circuit length: 4226 m Start line offset: 49 m Start line up: T14 to 16

Int 1 at: 988 m Safety Car 1st lap: T15 Int 2 at: 2633 m

Race: Pit EXIT Lights OFF: T11
























(15)



LINES

























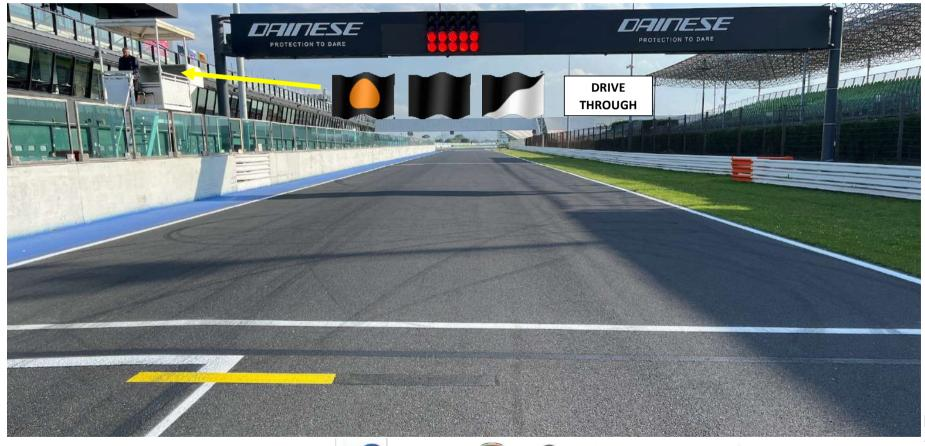




START LINE




































CONTROL, FINISH AND RED LINE

























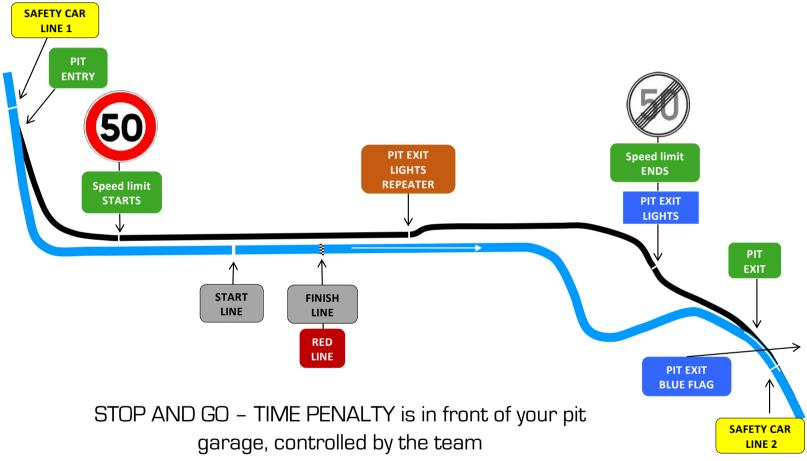






PIT LANE































PIT ENTRY
































SPEED LIMIT STARTS

























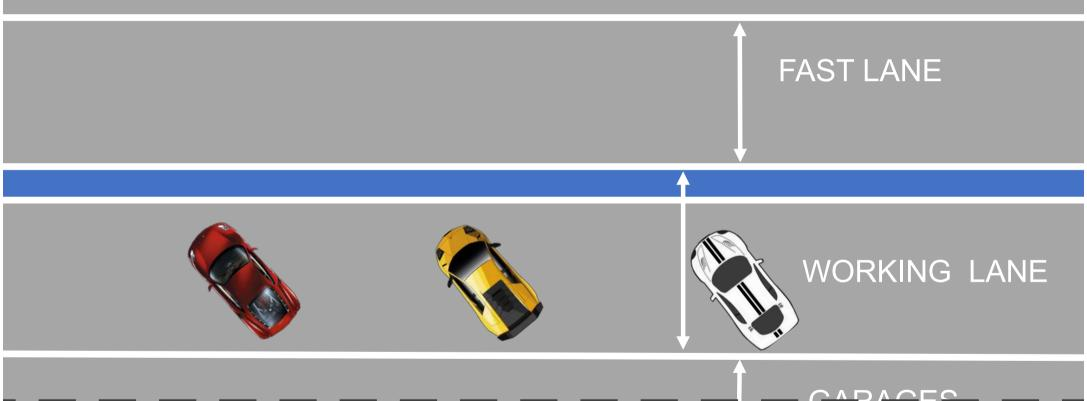






START OF SESSION - 45°





GARAGES

























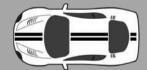


PIT STOP & RACES



































ART 20.6 MIN PIT STOP BRONZE CUP



Minimum time = 77 seconds

Pit lane 593m (42") + wheel change (30")+stop & go + jacks (5")
TBC - Bulletin from the stewards

Min Drive through time 42 seconds - Speed in the pit lane 50 Km/Hr

























PIT LANE LIGHTS REPEATER

































SPEED LIMIT ENDS































BLUE FLAG TURN 3









PIT EXIT LINE





























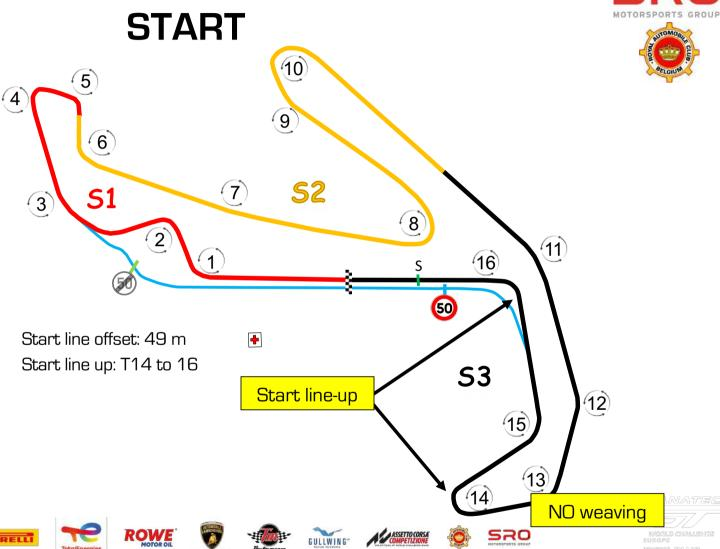


ESCAPE ROAD TURN 1









Circuit length: 4226 m

Pole Position: Right

Pit IN - Pit OUT: 593 m



















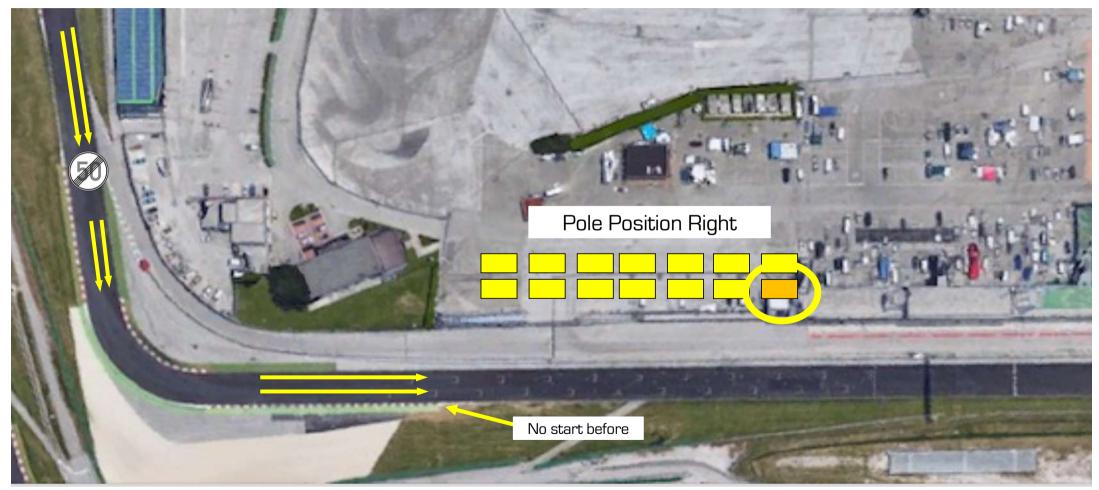






START LINE UP












































































































































Countdown on the IN CAR MARSHALLING SYSTEM, has priority on the flags

- At 10 sec Yellow Flags & lights No overtaking
- At 0 sec FCY boards and yellow flags & all cars at 80 Km/Hr NO weaving (zig zag)
- In case of short FCY RESTART on short notice GREEN

OR































SAFETY CAR



- The SC will come on track during the FCY without lights.
- SC gets the leader. If necessary it will overtake cars.
- No weaving, to avoid contact while the SC is overtaking
- "SC procedure"
- the SC will turn on its lights, all marshal posts will swap the FCY boards to SC
- All cars, in single file, must increase their speed to catch up the group
- End of procedure: "SC in this lap"

"SC lights off" – all signalling removed

"Green" - no overtaking prior to pass the line















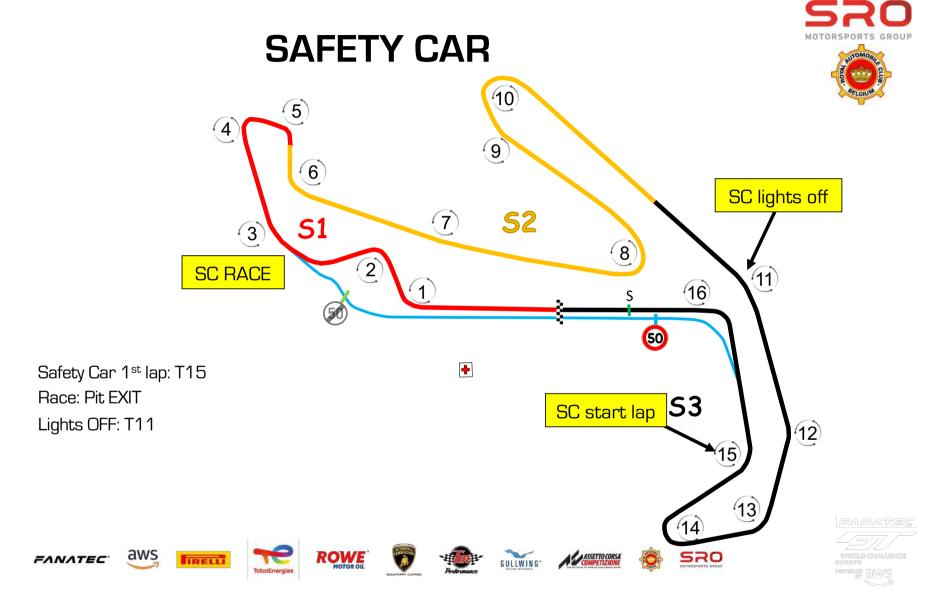














PIT EXIT LIGHTS DURING SC



- Pit exit light remain **GREEN**
- When the SC will pass the FINISH LINE, the pit exit light will turn RED
- When last car in the group behind SC passes pit exit, the light will turn **GREEN** again



























RED FLAG PROCEDURE



Slow down to 80 KPH - NO overtaking - drive to pit lane to your pit

Free practices: Clock will NOT stop

Qualifying: Clock WILL stop - lap time deleted

Race outside pit window: Clock WILL stop - line up red line or follow the SC

Order as when the red flag was declared

Parc-Fermé conditions - on the grid: teams and officials ONLY

Restart behind SC

If you enter the pits after the red flag: restart one lap later



























RED FLAG PROCEDURE



During the pit window:

- Cars back to the pit Parc-Fermé conditions
- Pit stop permitted, when done or if already done before RF: parc-fermé
- Marshals will call the cars to line up in the order at the line of the last full lap before the opening of the pit window





























- At ALL TIMES: displayed to a driver leaving the pits if traffic is approaching on the track.
- During PRACTICE: a faster car is close behind you and is about to overtake you.
- During the RACE: shown to a car about to be lapped, the driver concerned must allow the following car to pass at the earliest opportunity.


























LIGHT PANELS (= THE FLAGS)





























RACE 2



- Race 2 is a night race 21.00 to 22.00
- Track will be lit
- Light panels will be used with the flags

















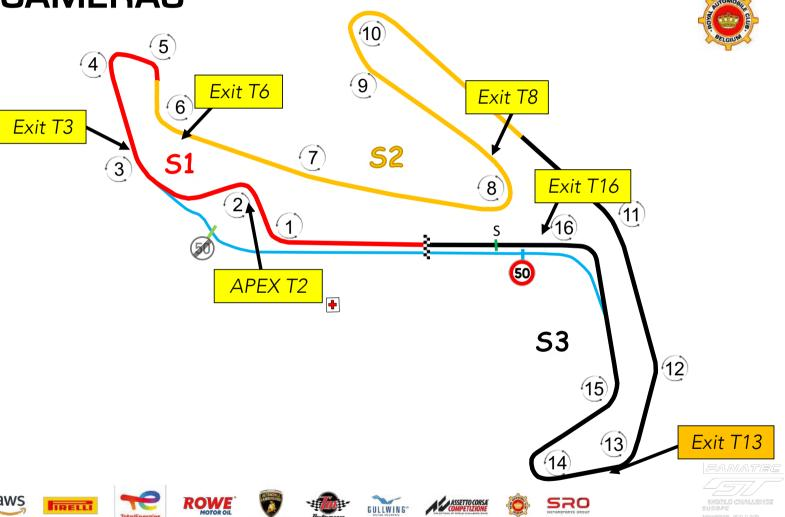








TL CAMERAS

























TRACK LIMITS PENALTIES



FIA Rule all around the circuit

- 1. FP: drivers will be warned and stopped, if necessary, lap times can be deleted.
- 2. Pre-qualifying Qualifying: lap time of the driver deleted.
- 3. Race: 3 first time warning on the timing monitors,
 - 4th time warning flag (monitors ONLY).
 - 5th time final warning on the radio, At the
 - 6th time 5 secs @ next pit stop or (after opening of the pit window) added to the final racing time. 5 additional secs each additional infringement

























GENERAL INFO



One change of line is permitted to protect the position

All cars at racing speed on the racing line - Slow down outside the racing line

During Q: NO skates in Q2

Parc-Fermé after Pre-qualifying, qualifying and races























